YouGov Survey: Presidential Attributes



Sample 1000 U.S. Adult Citizens Conducted October 18 - 21, 2023

Margin of Error $\pm 4.1\%$

1. Below are a number of statements that could describe a person. Please tell us whether or not you would object strongly to each statement if it were true about a U.S. president.

	Object strongly	Not object strongly	Don't know
If they were divorced	9%	73%	18%
If they were not a member of a church	14%	68%	18%
If they told ethnic or racial jokes in private	60%	23%	17%
If they had a cocktail before dinner each night	11%	71%	19%
If they wore blue jeans occasionally in the oval office	16%	70%	14%
If they smoked marijuana occasionally	40%	41%	18%
If they use profane language in private	22%	61%	17%
If they had seen a psychiatrist	14%	64%	22%
If they use tranquilizers occasionally	44%	30%	27%

YouGov Survey: Presidential Attributes



Interviewing Dates October 18 - 21, 2023

Target population U.S. Citizens, aged 18 and over.

Sampling method Respondents were selected from YouGov's opt-in Internet panel us-

ing sample matching. A random sample (stratified by gender, age, race, education, geographic region, and voter registration) was se-

lected from the 2019 American Community Survey.

Weighting The sample was weighted according to gender, age, race, education,

2020 election turnout and Presidential vote, baseline party identification, and current voter registration status. Demographic weighting targets come from the 2019 American Community Survey. Baseline party identification is the respondent's most recent answer given prior to November 1, 2022, and is weighted to the estimated distribution at that time (33% Democratic, 31% Republican). The weights range from 0.059 to 6.526, with a mean of one and a standard deviation of

0.873.

Number of respondents 1000

Margin of error \pm 4.1% (adjusted for weighting)

Survey mode Web-based interviews

Questions not reported 68 questions not reported.



1A. Objections to Presidential Actions — If they were divorced

Below are a number of statements that could describe a person. Please tell us whether or not you would object strongly to each statement if it were true about a U.S. president.

					Age (4 c	ategory)			Race (4	l category)	
	Total	Male	Female	18-29	30-44	45-64	65+	White	Black	Hispanic	Other
Object strongly	9%	11%	6%	17%	6%	8%	4%	8%	7%	13%	6%
Not object strongly	73%	69%	78%	52%	72%	78%	88%	79%	54%	55%	84%
Don't know	18%	20%	16%	31%	22%	14%	8%	12%	39%	32%	10%
Totals	100%	100%	100%	100%	100%	100%	100%	99%	100%	100%	100%
Unweighted N	(999)	(430)	(569)	(108)	(227)	(439)	(225)	(662)	(112)	(145)	(80)

			Party ID		2020) Vote	Family	Income (3 ca	tegory)		Regio	า	
	Total	Dem	Ind	Rep	Biden	Trump	< \$50K	\$50-100K	\$100K+	Northeast	Midwest	South	West
Object strongly	9%	12%	6%	8%	6%	7%	9%	7%	8%	6%	6%	10%	11%
Not object strongly	73%	76%	67%	78%	84%	79%	68%	78%	86%	84%	79%	66%	72%
Don't know	18%	11%	27%	15%	10%	14%	23%	15%	6%	9%	15%	24%	18%
Totals	100%	99%	100%	101%	100%	100%	100%	100%	100%	99%	100%	100%	101%
Unweighted N	(999)	(329)	(381)	(289)	(371)	(347)	(393)	(279)	(229)	(170)	(218)	(380)	(231)

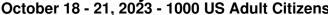


1B. Objections to Presidential Actions — If they were not a member of a church

Below are a number of statements that could describe a person. Please tell us whether or not you would object strongly to each statement if it were true about a U.S. president.

		Ge	ender		Age (4 c	ategory)			Race (4	category)	
	Total	Male	Female	18-29	30-44	45-64	65+	White	Black	Hispanic	Other
Object strongly	14%	14%	15%	21%	8%	13%	17%	15%	9%	17%	11%
Not object strongly	68%	69%	66%	56%	69%	69%	77%	72%	50%	61%	77%
Don't know	18%	17%	18%	23%	23%	18%	7%	13%	41%	22%	12%
Totals	100%	100%	99%	100%	100%	100%	101%	100%	100%	100%	100%
Unweighted N	(999)	(430)	(569)	(108)	(227)	(439)	(225)	(662)	(112)	(145)	(80)

			Party ID		2020) Vote	Family	Income (3 ca	ategory)		Regio	1	
	Total	Dem	Ind	Rep	Biden	Trump	< \$50K	\$50-100K	\$100K+	Northeast	Midwest	South	West
Object strongly	14%	11%	10%	23%	9%	23%	13%	18%	11%	7%	16%	17%	13%
Not object strongly	68%	77%	66%	61%	81%	63%	64%	69%	83%	80%	68%	58%	76%
Don't know	18%	12%	25%	15%	10%	14%	23%	13%	6%	13%	15%	25%	11%
Totals	100%	100%	101%	99%	100%	100%	100%	100%	100%	100%	99%	100%	100%
Unweighted N	(999)	(329)	(381)	(289)	(371)	(347)	(394)	(278)	(229)	(170)	(218)	(381)	(230)



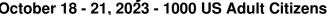


1C. Objections to Presidential Actions — If they told ethnic or racial jokes in private

Below are a number of statements that could describe a person. Please tell us whether or not you would object strongly to each statement if it were true about a U.S. president.

		Ge	ender		Age (4 c	ategory)			Race (4	category)	
	Total	Male	Female	18-29	30-44	45-64	65+	White	Black	Hispanic	Other
Object strongly	60%	55%	65%	44%	57%	67%	69%	62%	51%	62%	61%
Not object strongly	23%	30%	16%	22%	23%	22%	24%	24%	21%	19%	20%
Don't know	17%	15%	19%	33%	20%	11%	7%	14%	28%	19%	20%
Totals	100%	100%	100%	99%	100%	100%	100%	100%	100%	100%	101%
Unweighted N	(997)	(427)	(570)	(108)	(226)	(439)	(224)	(661)	(112)	(144)	(80)

			Party ID		2020) Vote	Family	Income (3 ca	ategory)		Regio	n	
	Total	Dem	Ind	Rep	Biden	Trump	< \$50K	\$50-100K	\$100K+	Northeast	Midwest	South	West
Object strongly	60%	69%	56%	55%	75%	55%	57%	64%	69%	59%	69%	56%	61%
Not object strongly	23%	15%	22%	31%	13%	33%	21%	22%	27%	27%	13%	27%	21%
Don't know	17%	16%	21%	14%	12%	12%	22%	14%	4%	14%	18%	18%	18%
Totals	100%	100%	99%	100%	100%	100%	100%	100%	100%	100%	100%	101%	100%
Unweighted N	(997)	(329)	(379)	(289)	(371)	(348)	(393)	(279)	(229)	(168)	(218)	(380)	(231)





1D. Objections to Presidential Actions — If they had a cocktail before dinner each night

Below are a number of statements that could describe a person. Please tell us whether or not you would object strongly to each statement if it were true about a U.S. president.

		Ge	ender		Age (4 c	ategory)			Race (4	category)	
	Total	Male	Female	18-29	30-44	45-64	65+	White	Black	Hispanic	Other
Object strongly	11%	12%	9%	16%	10%	10%	8%	10%	10%	17%	9%
Not object strongly	71%	71%	70%	49%	66%	78%	84%	76%	52%	56%	79%
Don't know	19%	17%	20%	35%	23%	12%	8%	14%	38%	27%	12%
Totals	101%	100%	99%	100%	99%	100%	100%	100%	100%	100%	100%
Unweighted N	(999)	(430)	(569)	(108)	(227)	(439)	(225)	(662)	(112)	(145)	(80)

			Party ID		2020) Vote	Family	Income (3 ca	itegory)		Regio	n	
	Total	Dem	Ind	Rep	Biden	Trump	< \$50K	\$50-100K	\$100K+	Northeast	Midwest	South	West
Object strongly	11%	13%	9%	11%	7%	10%	11%	9%	11%	6%	7%	13%	14%
Not object strongly	71%	71%	64%	78%	78%	80%	66%	78%	80%	77%	78%	65%	67%
Don't know	19%	17%	27%	11%	15%	10%	22%	13%	9%	17%	15%	22%	18%
Totals	101%	101%	100%	100%	100%	100%	99%	100%	100%	100%	100%	100%	99%
Unweighted N	(999)	(328)	(382)	(289)	(370)	(348)	(394)	(279)	(228)	(169)	(218)	(381)	(231)



1E. Objections to Presidential Actions — If they wore blue jeans occasionally in the oval office

Below are a number of statements that could describe a person. Please tell us whether or not you would object strongly to each statement if it were true about a U.S. president.

		Ge	ender		Age (4 c	ategory)			Race (4	category)	
	Total	Male	Female	18-29	30-44	45-64	65+	White	Black	Hispanic	Other
Object strongly	16%	20%	13%	18%	14%	14%	20%	18%	12%	16%	7%
Not object strongly	70%	67%	73%	55%	67%	78%	76%	73%	54%	61%	83%
Don't know	14%	14%	14%	27%	19%	8%	4%	9%	34%	23%	10%
Totals	100%	101%	100%	100%	100%	100%	100%	100%	100%	100%	100%
Unweighted N	(997)	(428)	(569)	(108)	(227)	(438)	(224)	(661)	(112)	(144)	(80)

			Party ID		2020) Vote	Family	Income (3 ca	itegory)		Regio	n	
	Total	Dem	Ind	Rep	Biden	Trump	< \$50K	\$50-100K	\$100K+	Northeast	Midwest	South	West
Object strongly	16%	13%	10%	27%	9%	27%	16%	15%	18%	19%	11%	16%	20%
Not object strongly	70%	77%	68%	65%	83%	64%	67%	78%	75%	76%	74%	66%	69%
Don't know	14%	10%	22%	9%	8%	9%	17%	8%	6%	5%	15%	19%	12%
Totals	100%	100%	100%	101%	100%	100%	100%	101%	99%	100%	100%	101%	101%
Unweighted N	(997)	(329)	(379)	(289)	(370)	(347)	(393)	(278)	(229)	(170)	(216)	(380)	(231)



1F. Objections to Presidential Actions — If they smoked marijuana occasionally

Below are a number of statements that could describe a person. Please tell us whether or not you would object strongly to each statement if it were true about a U.S. president.

		Ge	ender		Age (4 c	ategory)			Race (4	category)	
	Total	Male	Female	18-29	30-44	45-64	65+	White	Black	Hispanic	Other
Object strongly	40%	43%	38%	35%	29%	42%	55%	44%	34%	35%	27%
Not object strongly	41%	43%	40%	41%	49%	41%	34%	41%	30%	44%	62%
Don't know	18%	14%	22%	24%	21%	17%	12%	15%	36%	21%	11%
Totals	99%	100%	100%	100%	99%	100%	101%	100%	100%	100%	100%
Unweighted N	(999)	(429)	(570)	(108)	(227)	(439)	(225)	(663)	(112)	(144)	(80)

			Party ID		2020) Vote	Family	Income (3 ca	ategory)		Regio	า	
	Total	Dem	Ind	Rep	Biden	Trump	< \$50K	\$50-100K	\$100K+	Northeast	Midwest	South	West
Object strongly	40%	35%	34%	53%	29%	55%	40%	42%	44%	41%	40%	39%	42%
Not object strongly	41%	48%	42%	33%	54%	32%	41%	41%	46%	43%	42%	41%	41%
Don't know	18%	17%	23%	13%	18%	12%	19%	17%	10%	16%	18%	20%	18%
Totals	99%	100%	99%	99%	101%	99%	100%	100%	100%	100%	100%	100%	101%
Unweighted N	(999)	(329)	(381)	(289)	(371)	(348)	(394)	(279)	(229)	(170)	(218)	(380)	(231)

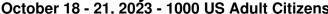


1G. Objections to Presidential Actions — If they use profane language in private

Below are a number of statements that could describe a person. Please tell us whether or not you would object strongly to each statement if it were true about a U.S. president.

		Ge	ender		Age (4 c	ategory)		Race (4 category)				
	Total	Male	Female	18-29	30-44	45-64	65+	White	Black	Hispanic	Other	
Object strongly	22%	25%	20%	26%	19%	15%	34%	22%	23%	32%	12%	
Not object strongly	61%	59%	62%	46%	62%	70%	59%	65%	40%	46%	77%	
Don't know	17%	16%	18%	27%	20%	15%	8%	13%	37%	21%	12%	
Totals	100%	100%	100%	99%	101%	100%	101%	100%	100%	99%	101%	
Unweighted N	(1,000)	(430)	(570)	(108)	(227)	(440)	(225)	(663)	(112)	(145)	(80)	

		Party ID			2020 Vote		Family Income (3 category)			Region			
	Total	Dem	Ind	Rep	Biden	Trump	< \$50K	\$50-100K	\$100K+	Northeast	Midwest	South	West
Object strongly	22%	26%	17%	25%	20%	25%	27%	20%	16%	19%	17%	28%	21%
Not object strongly	61%	62%	61%	59%	70%	63%	52%	69%	74%	68%	67%	51%	65%
Don't know	17%	13%	22%	16%	10%	12%	21%	11%	10%	13%	16%	21%	14%
Totals	100%	101%	100%	100%	100%	100%	100%	100%	100%	100%	100%	100%	100%
Unweighted N	(1,000)	(329)	(382)	(289)	(371)	(348)	(394)	(279)	(229)	(170)	(218)	(381)	(231)





1H. Objections to Presidential Actions — If they had seen a psychiatrist

Below are a number of statements that could describe a person. Please tell us whether or not you would object strongly to each statement if it were true about a U.S. president.

		Ge	ender		Age (4 c	ategory)		Race (4 category)				
	Total	Male	Female	18-29	30-44	45-64	65+	White	Black	Hispanic	Other	
Object strongly	14%	16%	12%	19%	12%	13%	15%	15%	12%	14%	9%	
Not object strongly	64%	62%	66%	54%	67%	64%	71%	66%	53%	60%	78%	
Don't know	22%	22%	21%	27%	21%	23%	14%	19%	35%	26%	14%	
Totals	100%	100%	99%	100%	100%	100%	100%	100%	100%	100%	101%	
Unweighted N	(999)	(430)	(569)	(108)	(227)	(440)	(224)	(662)	(112)	(145)	(80)	

			Party ID		2020) Vote	Family	Income (3 ca	ategory)		Regio	n	
	Total	Dem	Ind	Rep	Biden	Trump	< \$50K	\$50-100K	\$100K+	Northeast	Midwest	South	West
Object strongly	14%	13%	13%	17%	8%	17%	14%	15%	12%	21%	13%	14%	11%
Not object strongly	64%	72%	59%	61%	81%	59%	59%	66%	77%	68%	64%	62%	66%
Don't know	22%	15%	28%	21%	12%	24%	26%	19%	10%	12%	23%	24%	23%
Totals	100%	100%	100%	99%	101%	100%	99%	100%	99%	101%	100%	100%	100%
Unweighted N	(999)	(329)	(382)	(288)	(371)	(347)	(393)	(279)	(229)	(170)	(218)	(380)	(231)



11. Objections to Presidential Actions — If they use tranquilizers occasionally

Below are a number of statements that could describe a person. Please tell us whether or not you would object strongly to each statement if it were true about a U.S. president.

		Ge	ender		Age (4 c	ategory)		Race (4 category)				
	Total	Male	Female	18-29	30-44	45-64	65+	White	Black	Hispanic	Other	
Object strongly	44%	43%	44%	39%	48%	43%	43%	46%	40%	37%	41%	
Not object strongly	30%	33%	27%	26%	25%	28%	41%	30%	23%	33%	32%	
Don't know	27%	24%	30%	34%	26%	29%	16%	24%	37%	30%	28%	
Totals	101%	100%	101%	99%	99%	100%	100%	100%	100%	100%	101%	
Unweighted N	(999)	(429)	(570)	(108)	(227)	(439)	(225)	(662)	(112)	(145)	(80)	

			Party ID		2020) Vote	Family	Income (3 ca	ategory)		Regio	า	
	Total	Dem	Ind	Rep	Biden	Trump	< \$50K	\$50-100K	\$100K+	Northeast	Midwest	South	West
Object strongly	44%	39%	40%	53%	42%	51%	43%	44%	44%	50%	47%	43%	36%
Not object strongly	30%	35%	27%	27%	34%	28%	29%	31%	38%	27%	26%	31%	32%
Don't know	27%	27%	32%	20%	25%	21%	28%	25%	19%	23%	27%	25%	32%
Totals	101%	101%	99%	100%	101%	100%	100%	100%	101%	100%	100%	99%	100%
Unweighted N	(999)	(329)	(382)	(288)	(371)	(347)	(394)	(278)	(229)	(170)	(218)	(380)	(231)



Interviewing Dates October 18 - 21, 2023

Target population U.S. Citizens, aged 18 and over.

Sampling method Respondents were selected from YouGov's opt-in Internet panel us-

ing sample matching. A random sample (stratified by gender, age, race, education, geographic region, and voter registration) was se-

lected from the 2019 American Community Survey.

Weighting The sample was weighted according to gender, age, race, education,

2020 election turnout and Presidential vote, baseline party identification, and current voter registration status. Demographic weighting targets come from the 2019 American Community Survey. Baseline party identification is the respondent's most recent answer given prior to November 1, 2022, and is weighted to the estimated distribution at that time (33% Democratic, 31% Republican). The weights range from 0.059 to 6.526, with a mean of one and a standard deviation of

0.873.

Number of respondents 1000

Margin of error \pm 4.1% (adjusted for weighting)

Survey mode Web-based interviews

Questions not reported 68 questions not reported.