

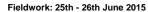


Sample Size: 1535 GB Adults Fieldwork: 25th - 26th June 2015

Fieldwork: 25th - 26th June 2015	_																					
				Vote i	n 2015		Ge	ender		Ag	е		Social	Grade			Region			England	UK airpor	t capacity
		Total	Con	Lab	Lib	UKIP	Male	Female	10.24	25.30	40-59	60±	ABC1	CSDE	London	Rest of	Midlands /	North	Scotland	/ Wales	increase	don't
		Total	COII	Lab	Dem	UKII	iviaic	Terriale	10-24						LUIIUUII	South	Wales	NOITH	Scotland	,	IIICICasc	increase
Weighted S		1535	522	430	107	184	744	791	183	388	525	439	875	660	196	499	328	378	134	1401	724	468
Unweighted	Sample	1535	454	462	136	196	747	788	113	223	673	526	1011	524	195	474	334	393	139	1396	726	501
_		%	%	%	%	%	%	%	%	%	%	%	%	%	%	%	%	%	%	%	%	%
		June																				
	18-19	25-26																				
Do you approve or disapprove of the																						
Government's record to date?	40	40	I 04	_	00	00	1 40	07		44	0.5	40	45	00	45	40	44	00	00	1 44	I 54	00
Approve	40 44	40 46	84 6	5 82	36 47	32 57	43 46	37 47	36	41 39	35 55	46 44	45 42	33 52	45 43	46 39	41 47	33 51	28 63	41 45	51 39	32
Disapprove Don't know	44 16	46 14	9	12	16	57 11	11	47 16	43 22	20	55 10	9	13	52 15	43 13	39 15	47 12	16	8	45 14	39 11	59 9
Don't know	10	14	9	12	10	11		10	22	20	10	9	13	15	13	13	12	10	O	14	, ,,	9
Do you think that David Cameron is doing well or badly as Prime Minister?																						
Very well	14	12	31	1	6	4	14	11	16	13	10	14	14	10	13	17	12	9	7	13	19	7
Fairly well	36	36	59	12	52	43	37	36	31	35	34	43	41	31	40	40	36	34	24	38	40	36
TOTAL WELL	50	48	90	13	58	47	51	47	47	48	44	57	55	41	53	57	48	43	31	51	59	43
Fairly badly	22	22	5	36	24	25	20	23	22	20	22	23	21	23	16	19	23	25	28	21	20	23
Very badly	19	21	1	42	13	26	23	20	20	18	27	18	18	26	20	17	23	21	35	20	16	31
TOTAL BADLY	41	43	6	78	37	51	43	43	42	38	49	41	39	49	36	36	46	46	63	41	36	54
Don't know	8	8	4	9	5	2	6	10	12	15	7	2	7	10	11	7	6	10	5	8	5	3
Do you think this government is good or bad for people like you?			_									_		_								
Very good	9	8	20	0	4	2	10	6	5	10	6	11	9	7	10	10	8	5	5	8	12	3
Fairly good	29	29	53	7	31	28	28	29	26	25	24	38	33	22	27	32	28	28	22	29	36	25
TOTAL GOOD	38	37	73	7	35	30	38	35	31	35	30	49	42	29	37	42	36	33	27	37	48	28
Fairly bad	21	19	5	34	25	20	19	20	21	18	21	18	19	20	19	18	18	21	23	19	20	20
Very bad	22	24	1	44	16	34	25	23	24	22	30	19	19	31	20	20	28	25	35	23	17	35
TOTAL BAD	<b>43</b> 14	43 15	6	78	41	54	44	43	45	40	<b>51</b>	<b>37</b>	38	51	39	38	46	46	58	42	37	55
Doesn't make much difference either way  Don't know	4	15 5	18 3	9 5	21 4	15 1	15 4	15 7	10 13	14 11	2	14	16 4	13 6	17 6	17 4	13 4	14 7	11 4	15 5	14 1	15 2
Don't know	4	3	3	5	4		4	,	13	- 11	2	' '	4	o	O	4	4	,	4	5	'	2
Do you think the government is managing the economy well or badly?																						
Very well	14	12	28	0	7	8	15	9	8	12	10	15	13	10	13	17	12	8	4	13	17	7
Fairly well	38	37	61	14	45	41	37	36	39	35	33	42	42	30	37	39	40	34	29	38	43	35
TOTAL WELL	52	49	89	14	52	49	52	45	47	47	43	57	55	40	50	56	52	42	33	51	60	42
Fairly badly	23	25	4	45	24	25	25	24	27	21	25	26	22	28	17	21	26	30	30	24	22	27
Very badly	15	16	1	28	11	19	16	16	12	15	21	13	13	21	16	13	15	17	31	15	11	26
TOTAL BADLY	38	41	5	73	35	44	41	40	39	36	46	39	35	49	33	34	41	47	61	39	33	53
Don't know	10	10	6	13	12	6	7	14	15	17	9	4	10	11	16	11	7	12	5	11	6	5



				Vote i	n 2015		Ge	nder		Αg	e		Social	Grade			Region			England	UK airpor	t capacity
		Total	Con	Lab	Lib Dem	UKIP	Male	Female	18-24	25-39	40-59	60+	ABC1	C2DE	London	Rest of South	Midlands / Wales	North	Scotland	England / Wales	increase	don't increase
Weighted	Sample	1535	522	430	107	184	744	791	183	388	525	439	875	660	196	499	328	378	134	1401	724	468
Unweighted	Sample	1535	454	462	136	196	747	788	113	223	673	526	1011	524	195	474	334	393	139	1396	726	501
		%	%	%	%	%	%	%	%	%	%	%	%	%	%	%	%	%	%	%	%	%
	June	June																				
	18-19	25-26																				
n your opinion how good or bad is the state of																						
Britain's economy at the moment?																				1		
Very good	3	3	6	0	3	2	3	2	0	4	2	3	3	2	2	4	1	2	1	3	3	2
Quite good	27	27	51	9	24	27	30	25	32	26	22	33	30	23	27	33	31	22	16	28	37	21
TOTAL GOOD	30	30	57	9	27	29	33	27	32	30	24	36	33	25	29	37	32	24	17	31	40	23
Neither good nor bad	33	30	31	31	36	25	33	28	31	26	32	33	33	27	35	29	31	32	24	31	31	30
Quite bad	23	24	8	38	25	28	20	27	18	23	28	21	23	24	19	22	24	25	32	23	19	31
Very bad	9	10	1	14	7	17	11	9	6	11	13	9	7	15	8	7	10	12	23	9	8	15
TOTAL BAD Don't know	<b>32</b> 4	34 6	<b>9</b>	<b>52</b>	<b>32</b> 5	<b>45</b> 2	<b>31</b>	<b>36</b>	<b>24</b>	<b>34</b> 10	<b>41</b> 3	<b>30</b>	<b>30</b>	<b>39</b> 8	<b>27</b> 9	<b>29</b> 5	<b>34</b> 4	<b>37</b>	<b>55</b>	<b>32</b>	<b>27</b>	<b>46</b>
How do you think the financial situation of your nousehold will change over the next 12 months?	2	•	l -		_	0	I o	0	l s	_	0		0	o I	4	0	0	0			1 4	
Get a lot better Get a little better	3 17	3 16	5 25	1 7	5 16	2 12	3 19	3 12	5 22	5 22	2 13	0 11	3 19	2 12	4 22	3 17	2 17	2 12	4 11	3 16	4 20	1 14
TOTAL BETTER	20	19	30	8	21	14	22	15	27	27	15	11	22	14	26	20	19	14	15	19	20 24	15
Stay about the same	42	42	54	33	50	39	39	44	35	32	42	53	47	35	43	43	39	43	41	42	45	39
Get a little worse	20	22	10	35	18	30	22	22	16	16	28	24	18	27	15	19	24	27	25	22	20	26
Get a lot worse	10	11	3	18	5	12	11	11	9	13	12	9	8	16	9	11	13	9	17	11	9	17
TOTAL WORSE	30	33	13	53	23	42	33	33	25	29	40	33	26	43	24	30	37	36	42	33	29	43
Don't know	7	7	5	6	6	4	5	8	13	11	4	3	4	9	8	7	5	7	3	7	3	3
As part of their plans to eliminate the deficit the			-				-		-			-		-							•	

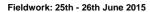




			Vote i	n 2015		Ge	ender		Αç	je		Social	Grade			Region			England	UK airpor	t capacity
	Total	Con	Lab	Lib Dem	UKIP	Male	Female	18-24	25-39	40-59	60+	ABC1	C2DE	London	Rest of South	Midlands / Wales	North	Scotland	England / Wales	increase	don't increase
Weighted Sample	1535	522	430	107	184	744	791	183	388	525	439	875	660	196	499	328	378	134	1401	724	468
Unweighted Sample	1535	454	462	136	196	747	788	113	223	673	526	1011	524	195	474	334	393	139	1396	726	501
•	0/2	%	%	%	%	%	%	%	%	%	%	%	%	%	%	%	%	%	%	%	%

Thinking about some of the potential cuts that could be made to welfare benefits, do you think the government should cut back on the people who can receive the following benefits or should they be protected from cuts?

who can receive the following benefits or should they be protected from cuts?																					
Benefits for low paid working people, like the working tax credit and child tax credit?  Should restrict the people who can get tax credits  Should protect tax credits from welfare cuts  Don't know	41 47 12	58 31 12	23 66 11	37 53 10	53 37 10	44 44 12	38 51 11	19 61 20	35 52 12	43 46 11	53 39 9	43 47 10	38 48 14	38 50 13	43 45 12	42 47 11	40 47 13	37 56 7	41 47 12	49 43 8	39 55 5
Benefits for people out of work, like the jobseekers allowance?																					
Should restrict the people who can get out of work benefits	55	75	36	56	66	52	58	50	49	53	64	59	49	55	58	55	53	48	55	62	53
Should protect out-of-work benefits from welfare cuts	34	16	53	37	22	38	30	34	36	37	29	32	37	35	31	34	35	43	33	31	42
Don't know Child benefit?	11	10	11	7	12	10	12	16	15	10	7	9	13	10	11	11	12	9	11	7	5
Should restrict the people who can get child benefit	58	70	45	66	68	58	57	40	43	66	68	60	55	52	62	61	54	57	58	66	58
Should protect child benefit from welfare cuts Don't know	34 8	24 7	47 8	29 5	26 6	35 7	34 8	47 13	46 11	28 6	27 5	34 6	35 10	39 8	31 8	33 7	38 9	37 7	34 8	31 3	39 3
Old age benefits, such as the winter fuel payment, free bus passes and free television licence?		•				•		•			•		•						. ,		
Should restrict the people who can get old age benefits like winter fuel payment	34	35	31	59	33	34	35	32	35	38	30	37	30	30	37	33	35	29	35	39	35
Should protect old age benefits from welfare cuts Don't know	59 7	60 5	61 7	38 3	61 6	59 7	58 7	54 14	52 13	58 4	68 2	57 5	61 9	61 8	55 7	60 6	58 7	66 6	58 7	59 3	62 3
Would you support or oppose stopping people under the age of 25 from receiving housing benefit?																					
Support stopping housing benefit for under 25s Oppose stopping housing benefit for under 25s Don't know	43 39 19	62 20 18	24 58 18	40 39 20	46 31 22	45 39 16	41 38 21	31 49 20	45 35 20	41 39 20	47 37 16	45 38 17	39 40 21	46 39 15	44 36 20	43 39 18	40 39 21	39 46 15	43 38 19	52 36 13	39 47 14





			Vote i	n 2015		Ge	ender		Αg	je		Social	Grade			Region			England	UK airpor	t capacity
	Total	Con	Lab	Lib Dem	UKIP	Male	Female	18-24	25-39	40-59	60+	ABC1	C2DE	London	Rest of South	Midlands / Wales	North	Scotland	/ Wales	increase	don't increase
Weighted Sample	1535	522	430	107	184	744	791	183	388	525	439	875	660	196	499	328	378	134	1401	724	468
Unweighted Sample	1535	454	462	136	196	747	788	113	223	673	526	1011	524	195	474	334	393	139	1396	726	501
'-	0/_	%	%	%	0/2	%	%	%	%	%	%	%	%	%	%	%	%	%	%	%	%

The minimum wage is the legal minimum that employers have to pay, currently £6.50 an hour for over 21s. It is against the law to pay someone less than this.

The living wage is a higher figure of £7.85 an hour outside the basic am which compa

#### Do you think pay people ti

Yes, No, they d

Do you think should or sh living wage?

Should Should no

#### Do you think Eurozone, or

Do you think responsibilit the problems Calais to try Britain?

Britain does Britain do

de London which campaigners say is amount people need to live on, and apanies are encouraged to pay.																					
nk companies currently do enough to																					
e the living wage? es, they do - where they can afford it most companies do pay the living wage	14	20	8	12	17		12		17				11	15	16	12	13	13	14	18	13
do not - too many companies do not pay the living wage when they could afford to	74	66	83	79	76		75		68	77	76	72		72	72	78	74	79	74	74	81
Don't know	12	14	9	9	7	11	12	9	15	10	11	12	11	13	12	10	13	8	12	8	6
nk the level of the minimum wage should not be increased to match the e?																					
uld be increased to match the living wage	76	65	84	78	75	74	78	77	74	76	77	75	78	77	78	73	74	82	75	78	78
not be increased to match the living wage	14	23 12	9	12	17	74 18 8	11	13	14	14	15	16	78 12 10	77 12 11	14	73 17 10	14 12	11	15	16	15
Don't know	10	12	8	10	8	8	78 11 11	11	12	10	8	9	10	11	8	10	12	7	10	6	7
nk Greece should stay within the or should it leave?																					
Should be kept within the Eurozone	25	18	38	33	7	28	21	37	26	23	20	29	19	29	21	26	24	29	24	29	26
Should leave	43	57	25	30	7 70 24	28 49 23	21 37 42	37 30 33	26 31 43	46	20 54 25	29 43 28	19 42 39	29 40	21 46 33	26 41 33	24 43	29 35	43	48	44
Don't know	33	25	37	37	24	23	42	33	43	32	25	28	39	31	33	33	33	36	33	23	30
nk Britain does or does not have a lity to help the French authorities with ms caused by migrants camping near ry and smuggle themselves into																					
es have a responsibility to help the French authorities	49	44	54	76	32	51	46	67	51	47	42	53	43	52	51	46	46	52	48	54	49
does not have a responsibility to help the French authorities	41	47	35	22	63	43	39	13	33	46	54	39	44	34	41	46	41	39	41	42	44
Don't know	10	8	11	2	5	5	15	19	16	8	4	8	13	13	9	8	13	9	10	4	7
						•		-													



\_ UK airport capacity

85

6

6

88

7

Fieldwork: 25th - 26th June 2015

this summer anyway

still will Don't know

No - I am travelling through Calais this summer and

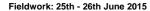
			VOIC	111 2013		0,	CITUCI		Λí	jc		Jociai	Grade			region			Coolood	OK all po	it capacity
	Total	Con	Lab	Lib Dem	UKIP	Male	Female	18-24	25-39	40-59	60+	ABC1	C2DE	London	Rest of South	Midlands / Wales	North	Scotland	England / Wales	increase	don't increase
Weighted Sample	1535	522	430	107	184	744	791	183	388	525	439	875	660	196	499	328	378	134	1401	724	468
Unweighted Sample	1535	454	462	136	196	747	788	113	223	673	526	1011	524	195	474	334	393	139	1396	726	501
	%	%	%	%	%	%	%	%	%	%	%	%	%	%	%	%	%	%	%	%	%
Do you think France does or does not have a responsibility to move the migrants camping near Calais elsewhere and stop them trying to smuggle themselves into Britain?																					
France does have a responsibility to stop them	85	92	80	86	95	89	82	75	78	88	92	86	84	85	88	87	81	80	86	92	85
France does not have a responsibility to stop them	6	3	7	9	2	5	6	5	9	6	4	6	6	7	5	4	6	11	5	4	9
Don'tknow	9	5	13	5	3	6	12	21	14	6	4	8	10	8	8	9	13	9	9	4	6
Who do you think should take the most responsibility for the situation in Calais?  Britain - the migrants are trying to get into Britain and it is not France's job to police Britain's borders  France - the migrants are in France, and it is their	10	6	12	16	7	11	10	15	11	10	9	10	11	12	10	11	8	16	10	13	9
responsibility to deal with them	72	83	65	59	88	75	70	55	65	76	81	72	73	69	74	72	73	71	73	77	76
Not sure	17	11	23	24	5	15	20	30	24	14	10	17	17	19	16	17	19	13	17	10	15
Do you think Britain should offer to take some of the migrants camping near Calais to reduce the pressure upon the French authorities?																					
Should offer to take some of the migrants	15	4	24	28	3	14	15	16	23	12	10	16	13	22	13	13	13	20	14	14	20
Should not offer to take any of the migrants Don't know	73 12	89 7	61 14	57 15	94 3	76 10	71 14	60 25	60 17	80 8	84 6	72 12	76 12	66 12	75 12	76 12	75 12	68 12	74 12	79 7	73 7
Do you think border controls between Britain and France should be						_															
At Calais in France	57	67	48	59	68	63	52	48	49	58	67	56	58	52	59	61	55	54	57	66	56
At Dover or Folkestone in Britain	15	13	19	12	13	17	13	11	17	15	15	16	13	16	14	16	14	18	15	16	19
Don't know	28	20	33	29	19	20	35	41	34	27	18	27	29	32	27	23	32	27	28	17	25
Thinking about your own holiday plans this Summer, have you changed your plans in order to avoid travelling through Calais?														_							
Yes - I was planning on travelling through Calais but will now take a different route	3	2	2	1	8	4	2	2	4	2	4	3	3	4	4	2	3	0	3	4	2
No - I was not planning on travelling through Calais	86	89	83	93	84	83	88	81	81	88	89	87	84	79	87	86	85	90	85	87	88

Age

Social Grade

Vote in 2015

Region





			Vote i	n 2015		Ge	nder		Ag	je		Social	Grade			Region			England	UK airpor	t capacity
	Total	Con	Lab	Lib Dem	UKIP	Male	Female	18-24	25-39	40-59	60+	ABC1	C2DE	London	Rest of South	Midlands / Wales	North	Scotland	/ Wales	increase	don't increase
Weighted Sample	1535	522	430	107	184	744	791	183	388	525	439	875	660	196	499	328	378	134	1401	724	468
Unweighted Sample	1535	454	462	136	196	747	788	113	223	673	526	1011	524	195	474	334	393	139	1396	726	501
•	%	%	%	%	%	%	%	%	%	%	%	%	%	%	%	%	%	%	%	%	%

Most of the other countries in the European Union are part of the Schengen Agreement, meaning there are no border controls between them and people can travel between European countries without a passport.

Do you think Britain should or should not join the Schengen Agreement?

Should join Schengen and get rid of border controls
with France
Should not join Schengen and should keep border
controls with France
Don't know

## Do you think Britain does or does not need to increase the capacity at our airports - either by expanding existing airports or building new airports?

Britain does need to increase the capacity of our
airports
Britain does not need to increase the capacity of our
airports
Not sure

# Thinking about Britain's airports and possible ways of increasing their capacity, which of the following do you think would be the best way of increasing Britain's air capacity?

Building a new hub airport in the North of England
Expanding capacity at Heathrov
Expanding capacity at Gatwic
Building a new hub airport in the Thames Estuar
Expanding capacity at Stanster
There should not be any expansion of Britisl
airports
Not sure

11 73 16	4	17	17	3	14	8	12	19	9	6	13	9	19	9	9	10	14	11	11	14
73	87	62	75	86	74	72	64	57	78	84	74	71	64	79	76	68	68	73	80	73
16	9	21	9	11	12	20	24	24	13	9	13	20	17	12	15	21	18	16	10	13
	Ī			ĺ	Ī		Ī			ı	Ī	Ī	Ī					Ī	Ī	
47	57	43	46	48	59	36	54	40	43	57	51	42	56	53	43	40	45	47	100	0
47 30	57 24	43 35	46 30	48	59 25	36 36	54 22	40 32	43 36	57 26	51 30	42	56 23	53 28	43 31	40 35	45 37	47 30	100 0	0
47 30 22	57 24 19	43 35 21	46 30 23	48 30 22	59 25 16	36 36 29	54 22 25	40 32 28	43 36 22	57 26 17	51 30 19	42 32 27	56 23 21	53 28 19	43 31 26	40 35 25	45 37 18	47 30 23	100 0 0	0 100 0

12 21 25

2 7 5 3

14 13

10 11

9 5 11 10 5

13 16 20 15 16

29 29

17 10

23 29 17 25

13 13

20 19 17 14

14 2 8 10 10

5 2



Fieldwork: 25th - 26th June 2015

		Vote in 2015			Ge	nder		Ag	je		Social	Grade			Region	England	UK airpor	t capacity			
	Total	Con	Lab	Lib Dem	UKIP	Male	Female	18-24	25-39	40-59	60+	ABC1	C2DE	London	Rest of South	Midlands / Wales	North	Scotland	/ Wales	increase	don't increase
Weighted Sample	1535	522	430	107	184	744	791	183	388	525	439	875	660	196	499	328	378	134	1401	724	468
Unweighted Sample	1535	454	462	136	196	747	788	113	223	673	526	1011	524	195	474	334	393	139	1396	726	501
•	0/	0/	0/	0/	0/	0/	0/	0/	0/	0/	0/	0/	0/	0/	0/	0/	0/	0/	0/	0/	0/

The government appointed an independent commission to look at how to increase airport capacity in the South-East. This will not report until later in 2015.

### Which of the following best reflects your view? Putting off the decision to 2015 was just dithering, a

decision on what to do about airport capacity should have been taken much sooner	35	37	36	37	41	46	25	34	35	31	41	38	32	42	37	32	33	34	36	56	22
There was no immediate hurry and it is right that an independent body has the chance to take a considered view on what to do about airport capacity	36	41	34	49	29	31	41	42	33	35	38	39	32	30	41	40	33	30	37	30	52
Neither	8	5	9	2	11	8	8	7	7	10	7	6	10	9	5	9	8	14	7	4	13
Don't know	21	17	21	12	18	15	26	17	25	24	14	16	26	20	18	19	26	23	20	10	13

### When the independent commission into Britain's airports does report do you think the

government should...

Implement the report as quickly as possible and start expansion, there is an urgent need to increase 33 22 21 33 21 23 34 capacity as soon as possible Take time to consider the reports recommendations before proceeding, it is a big decision and there is no great urgency Neither Don't know 

Feb	June
13-14	25-20
2014	2015

## Thinking about the licence fee and the services the BBC offers, do you think it does or does not offer good value for money?

,																						
Does offer good value for money	42	38	34	47	62	25	40	36	46	34	38	39	45	29	42	41	39	35	29	39	44	37
Does not offer good value for money	48	54	59	47	33	72	54	55	37	54	57	57	48	63	50	50	57	56	65	53	53	59
Don't know	10	8	7	7	5	3	6	9	17	12	5	3	8	8	8	9	4	10	5	8	4	4



Fieldwork: 25th - 26th June 2015

Fieldwork: 25th - 26th June 2015																						
			Vote in 2015				Gender Age						Social	Grade			Region	England	UK airpor	t capacity		
		Total	Con	Lah	Lib	UKIP	Male	Female	18-24	25-39	40-59	60±	ABC1	C2DE	London	Rest of	Midlands /	North	Scotland	/ Wales	increase	don't
					Dem											South	Wales					increase
Weighted		1535			107	184	744	791	183	388	525	439		660	196	499	328	378	134	1401	724	468
Unweighted	Sample	1535 %	454 %	462 %	136	196 %	747 %	788 %	113 %	223 %	673 <b>%</b>	526 %	1011 %	524 %	195 <b>%</b>	474 %	334 <b>%</b>	393 <b>%</b>	139 <b>%</b>	1396 <b>%</b>	726 %	501 %
	Feb	% June	70	70	70	70	70	70	70	70	70	70	70	70	70	70	70	70	70	70	70	70
	13-14	25-26																				
	2014	2015																				
Thinking about how the BBC is funded, which of the following would you most like to see?																						
• •																					ī	
The BBC funded from the television licence, as at present	36	30	26	37	50	22	31	29	38	26	28	32	34	24	31	33	28	29	21	31	34	29
The BBC funded from a subscription model, with		_		_					_						_					_		
people having to pay a subscription to watch their channels	10	9	10	7	8	13	10	9	9	9	11	8	10	9	9	11	9	7	12	9	11	10
The BBC funded from advertising in commercial breaks	34	37	41	34	24	46	33	40	11	39	41	40	32	43	36	34	38	38	40	36	34	42
The BBC funded from general taxation	8	10	12	11	10	9	14	7	24	6	9	10	13	7	11	9	14	9	11	10	13	9
Something else Don't know	3 9	3 11	4 8	2 9	2 7	1 8	3 9	4 12	0 18	3 17	3 8	5 5	3 9	4 13	3 10	3 10	3 9	4 13	6 10	3 11	3 6	4 6
Don't know	9	• • •	0	9	,	0	9	12	10	17	0	5	9	13	10	10	9	13	10	, ''	0	O
Whether or not you support the BBC licence, for as long as the BBC is funded by a licence do you think the following activities should or should not require a television licence?																						
Watching live television Should need a television licence Should not need a television licence Not sure		57 35 8	57 36 7	61 30 9	81 14 5	46 49 5	55 38 7	60 32 9	71 15 14	49 42 10	57 39 5	60 32 8	64 30 7	49 41 9	56 34 10	61 32 7	53 38 9	59 33 8	52 43 5	58 34 8	63 34 4	58 37 5
Watching BBC programmes that have already been show on catch up services like iplayer																						
Should need a television licence Should not need a television licence Not sure		30 62 8	30 64 6	32 59 10	45 46 10	21 76 3	29 64 8	31 60 9	20 64 16	29 61 10	29 65 6	36 58 6	35 58 7	23 66 10	32 55 12	33 61 7	24 66 10	29 62 9	32 65 3	30 62 9	33 63 4	29 64 6
Watching television programmes live on a							•		•											•	•	
smartphone or computer			_				-		_						_					_	_	
Should need a television licence		40	40	44	59	30	41	39	44	35	40	43	47	30	36	46	38	38	33	40	44	41
Should not need a television licence Not sure		51 9	51 9	46 10	32 8	65 5	51 8	50 11	37 18	56 9	54 6	48 9	46 7	58 12	53 10	46 8	52 10	52 11	59 7	50 10	52 5	51 8
Listening to BBC radio		9	9	10	ŏ	Э	ŏ	11	Ιδ	9	Ö	9	′	12	10	ŏ	10	11	,	10	) )	ŏ
Should need a television licence		12	10	15	16	10	12	13	7	12	13	13	13	11	15	15	9	10	12	12	14	13
Should not need a television licence		80	84	78	76	84	80	80	79	77	82	80	80	79	74	78	82	81	84	79	82	82
Not sure		8	7	7	8	6	9	8	14	11	5	7	7	10	12	6	9	9	4	8	4	5



Fieldwork: 25th - 26th June 2015

Fieldwork: 25th - 26th June 2015																					
			Vote i	n 2015		G€	ender		Αç	je		Social	Grade			Region			England	UK airpor	t capacity
	Total	Con	Lab	Lib Dem	UKIP	Male	Female	18-24	25-39	40-59	60+	ABC1	C2DE	London	Rest of South	Midlands / Wales	North	Scotland	/ Wales	increase	don't increase
Weighted Sample	1535	522	430	107	184	744	791	183	388	525	439	875	660	196	499	328	378	134	1401	724	468
Unweighted Sample	1535	454	462	136	196	747	788	113	223	673	526	1011	524	195	474	334	393	139	1396	726	501
	%	%	%	%	%	%	%	%	%	%	%	%	%	%	%	%	%	%	%	%	%
Thinking about the type of programmes that the																					
BBC makes, which of the following best reflects																					
your view?		_				_		_				_		_				_		_	
The BBC should concentrate on public service																					
programmes that might not get made by commercial	36	38	36	49	27	40	32	40	42	35	32	42	29	39	40	34	32	37	36	42	38
channels, such as news, documentaries and	30	00	50	75	21	70	32	40	72	00	52	72	23	00	40	04	32	01	50	72	50
educational programmes																					
The BBC should make programmes that appeal to																					
the mainstream, including popular entertainment, comedy, music and sport programmes	41	47	40	29	49	40	43	29	31	46	50	39	45	39	39	43	43	43	41	45	42
Neither	9	6	9	12	11	8	9	12	7	8	10	9	8	8	8	9	10	9	9	7	12
Don't know	14	9	15	10	13	12	16	19	21	12	8	10	18	14	13	14	15	11	14	6	9
The BBC charter setting out how it is run is due																					
for renewal next year. Currently the BBC is overseen by the																					
independent BBC Trust, who set the																					
corporation's direction, represent the views of																					
licence payers and also look into complaints																					
against the BBC.																					
Do you think the BBC Trust should be kept, or																					
do you think it should be scrapped and the BBC																					
regulated by OfCom instead?																					
The BBC Trust should be kept, and continue to	29	27	33	47	21	29	29	38	26	25	32	35	21	32	33	27	27	18	30	31	33
oversee the BBC	29	21	33	41	21	29	29	30	20	25	32	33	21	32	33	21	21	10	30	31	33
The BBC Trust should be scrapped, and they should	44	50	38	34	57	48	40	22	43	48	49	42	46	43	41	45	44	54	43	51	46
be overseen by OfCom instead										40									-		
Neither	3	3	3	1	2	3	2	2	2	4	2	3	3	4	2	4	2	4	3	2	3
Don't know	24	20	25	18	20	20	29	38	29	23	17	20	30	21	25	23	27	23	24	16	18
And thinking about the level of the BBC licence																					
fee for the next five years, what would you like																					
to see happen?																				1	
The level of the licence fee should be increased																					
above inflation to give the BBC more money to	3	3	5	5	1	4	3	3	4	4	3	4	2	5	4	1	3	4	3	4	4
spend																					
The level of the licence fee should be increased in																					
line with inflation, so after inflation the BBC has the	29	27	32	49	17	31	26	39	24	27	31	33	23	26	35	30	24	18	30	34	25
same amount																					
The level of the licence fee should be frozen, so	25	26	24	27	27	25	25	16	26	26	28	26	25	24	22	24	31	26	25	29	25
after inflation the BBC has less money to spend																					
The level of the licence fee should be reduced, so	29	33	22	13	46	30	28	17	28	32	31	26	33	30	27	29	27	38	28	28	35
the BBC has substantially less money to spend	11	10	17	5	0	10	10	25	10	10		11	10	15	12	15	15	1.1	11	6	10
Don't know	14	10	17	э	9	10	18	25	19	12	8	17	18	15	13	15	15	14	14	6	10